

CALIFO CORRECTIONS AND CALIFO CORRECTIONS ARTION

STATE PARTNERSHIP AND ENERGY EFFICIENCY











CDCR AT A GLANCE

Pelican Bay State Prison



Central California Women's Facility

CSP Corcoran

El Centro **

Substance Abuse Treatment Facility and State Prison

> North Kern State Prison Kern Valley State Prison

> > Wasco State Prison

Ironwood State Prison

Centinela State Prison

Chuckawalla Valley State Prison



San Luis Obispo

California Institution for Men

California Institution for Women

California Rehabilitation Center

California Correctional Institution CSP Los Angeles County

Bakersfield

Calipatria State Prison

* Santa Barbara

Richard J Donovan Correctional Facility

Employees = 56,000+

Inmate Population = 117,000+



CDCR FACILITY BREAKDOWN

- 34 State-owned Adult Institutions
- 3 Juvenile Facilities
- Leased Correctional Facility
- Training Academy



- 49 million square feet of State-owned building space on over 24,000 acres of land.
- Approximately 1.8 million square feet of leased space for administration needs.
- Additional 489,000 square feet for a private correctional facility.



CALIFORNIA LEGISLATION ENERGY AND SUSTAINABILITY

The Governor has directed California State Agencies to demonstrate sustainable operations and to lead the way by implementing sustainability policies set by the state.

Executive Orders

- B-18-12 Green Building Action Plan
- B-29-15 Water Reduction
- B-30-15 Climate Change
- B-16-12 Zero Emission Vehicles/Fleet

<u>Laws</u>

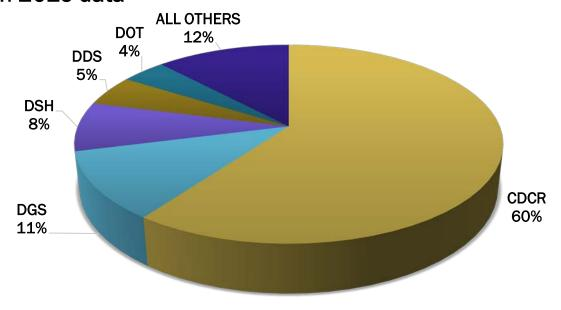
- AB 1826 Organic Waste Recycling
- AB 32 Global Warming Solutions Act
- AB 2800 Climate Change Infrastructure Planning
- SB 32/862 Greenhouse Gas Emission Reduction
- SB 379 Climate Adaptation





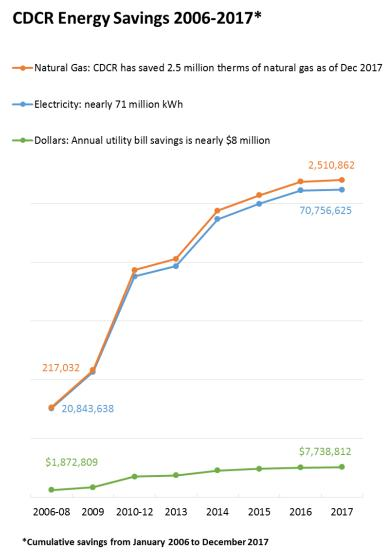
STATEWIDE ENERGY USE BREAKDOWN

Based on 2016 data





CDCR'S ENERGY SAVINGS



	kWh/yr	therms/ yr	Annual Cost		
Cycle/Year	Saved	Saved	Savings		
2006-08	20,843,638	217,032	\$ 1,872,809		
2009	29,475,229	446,793	\$ 2,556,664		
2010-12	51,110,480	1,596,227	\$ 5,277,348		
2013	53,388,275	1,841,758	\$ 5,611,231		
2014	64,105,792	2,157,256	\$ 6,872,607		
2015	67,580,757	2,224,575	\$ 7,282,825		
2016	70,756,625	2,224,575	\$ 7,569,225		
2017	70,756,625	2,510,862	\$ 7,738,812		



CDCR/IOU STATE PARTNERSHIP

The CDCR/Investor Owned Utility (IOU's)
Partnership is a statewide energy-efficiency
program that accomplishes immediate and
long-term peak energy demand savings
through sustainable, long-term and
comprehensive energy management programs
at CDCR institutions served by California's four
IOU's and the Program Administrator – AESC.













ENERGY EFFICIENCY

Energy Audits

Financing Opportunities



Project Delivery Methods Partnership with Investor Owned Utilities



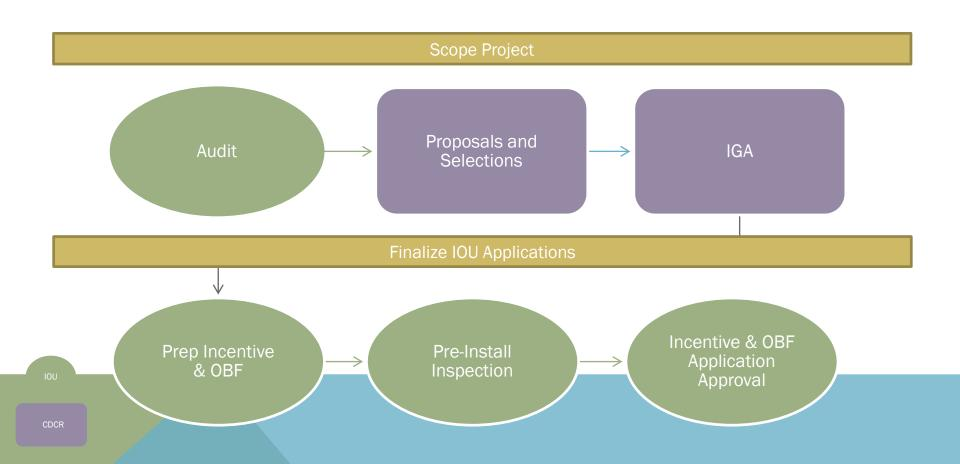






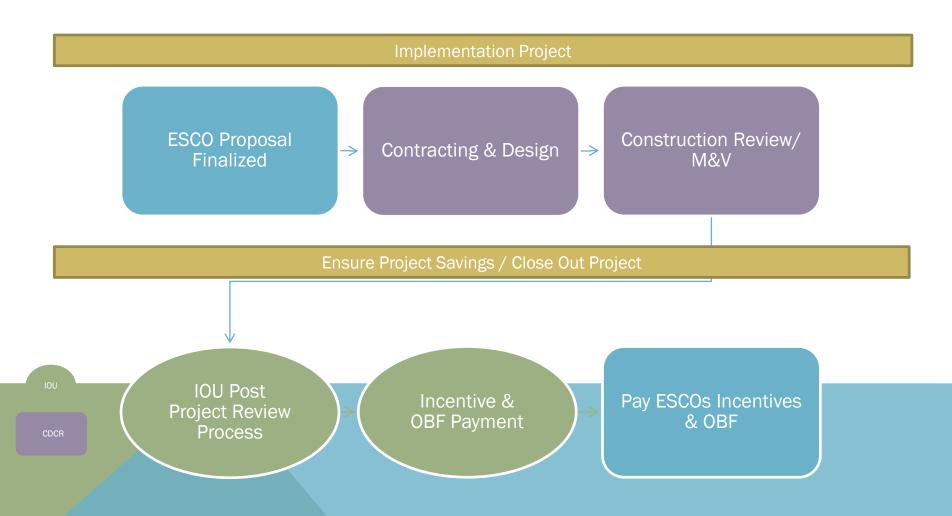
CD

ENERGY EFFICIENCY PROCESS (1 OF 2) CDCR - IOU RETROFIT PROJECT PROCESS FLOW





ENERGY EFFICIENCY PROCESS (2 OF 2) CDCR – IOU RETROFIT PROJECT PROCESS FLOW





UTILITY SPONSORED ENERGY AUDITS

Sponsored By	Totals
Utility Sponsored audit in the last year (IOU only)	12 completed
Utility Sponsored audit to be scheduled (IOU only)	9
Utility Sponsored audit to be scheduled (joint IOU/non-IOU)	7
Utility Sponsored audit to be scheduled (non-IOU)	3











ENERGY EFFICIENCY

CDCR Non-IOU Utilities:

- SMUD
- Western Area Power Administration
- Imperial Irrigation District
- Sierra Pacific Power
- Pacific Corp
- Mountain Utilities
- Community Choice Aggregates
 - Marin Clean Energy
 - Monterey Bay Community Power





EFFICIENCY PROJECT EXAMPLE 1

VALLEY STATE PRISON VARIABLE FREQUENCY DRIVES INSTALLED ON AN AIR HANDLER UNIT





Annual Energy Savings = 154,661 kWh

Annual Cost Savings = \$17,322



EFFICIENCY PROJECT EXAMPLE 2

AVENAL STATE PRISON STEAM AND CONDENSATE INFRASTRUCTURE REPLACEMENT






Annual Energy Savings = 278,587 Therms


Annual Cost Savings = \$149,452



EFFICIENCY PROJECT EXAMPLE 3

AVENAL STATE PRISON EXTERIOR HIGH MAST LED LIGHTING





Annual Energy Savings = 2,154,723 kWh

Annual Cost Savings = \$538,681



CDCR/IOU PARTNERSHIP

Total CDCR Energy Efficiency Partnership - Achieved Savings Summary

Period	Count	kW Saved		therms/ yr Saved	Incentive Paid	*Metric tons CO2e Saved/ yr		Annual Cost Savings
2006-2017	98	10,040	76,951,728	2,513,111	18,564,550	67,422	\$71,722,438	\$8,086,918

*EPA source https://www.epa.gov/energy/greenhouse-gases-equivalencies-calculator-calculations-and-references











ENERGY EFFICIENCY

Savings By Design Program:

CDCR works with the IOU Partnership on the Savings By Design program during project development / design phase to identify system options that show potential savings, and identify which systems qualify for incentives: I.e. Interior/exterior lighting, HVAC, service hot water and other systems and processes.









CDCR Energy & Sustainability Section







Chief of Energy & Sustainability:Deanna Beland

Energy Efficiency Projects & Savings by Design:Mark Elliott

Renewable Portfolio: Jennifer Farrell

Water Conservation & Organic Recycling:Maria Martinez

Electric Vehicle Charging and Infrastructure: James Villapudua

Internal and External Reporting:Ben Gale





Questions?









